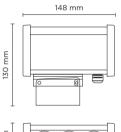
Technical features

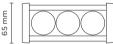




108002

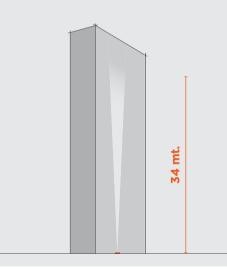
Skyscraper projector for outdoor installation to wall wash a building façade. Anodized extruded aluminium body, phospho-chromatised and polyester powder coated die-cast copper-free aluminium closing caps, tempered safety glass, moulded silicone gasket and stainless steel screws. 24V DC remote driver needed, with 3 CREE LED. IP66 rating.





Technical data

10 WATT
IO WATT
IP66
IK07
High corrosion resistance anodized extruded aluminum body, die-cast copper-free aluminum closing caps
Polyester powder coating with phosphocromating pre-finish
NR. 3 x 2W CREE LED
Stainless steel
24V DC
Silicone rubber
Tempered
0,5 mt. neoprene power cable included
1,10 Kg



ht beam tions	lumen output (lm)	lumin. efficacy (lm/w)	
5°	600	60.00	
	tions	tions output (lm)	

Finish color options:

Silver

remote driver selection

brand	manufacturer code	type	watt	IP rate	numbers of fixtures
Meanwell	LPV-20-24	constant voltage 24V DC	20W	IP67	min1 - max2
Meanwell	LPV-35-24	constant voltage 24V DC	35W	IP67	min1 - max3
Meanwell	LPV-60-24	constant voltage 24V DC	60W	IP67	min1 - max9