
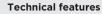


401702 ECLIPSE MINI SQUARE Designed by PAOLO VILLA

Square wall surface-mounted luminaire creating a **diffused and discrete light through the fixture perimeter** on the wall. Fixture for outdoor installation on a wall. Phospho-chromatised and polyester powder coated die-cast copper-free aluminium body, frosted polycarbonate diffuser, moulded silicone gasket and stainless steel screws. Built-in LED driver 220-240V 50-60Hz, with low-power CREE LED. IP65 rating.








Technical data

Wattage	10 WATT			
IP Rating	IP65			
IK Rating	IK08			
Material	High corrosion resistance die-cast copper-free aluminum body			
Coating	Polyester powder coating with phosphocromating pre-finish			
Light source	Low-power CREE LED			
Screws	Stainless steel			
Transformer	Electronic power supply 220/240V 50/60Hz built-in			
Gasket	Silicone rubber			
Rubber grommet	M12 Rutaseal® in EPDM			
Diffuser	Polycarbonate			
Gross weight	1,00 Kg			







light source*	light beam options	lumen output (lm)	lumin. efficacy (lm/w)
3000°K warm-white			
low power led	360°	474	47.40

* Other light colors available on request: Neutral-white

Finish color options:





Matt Black (on request)

tupex.se | 189