TERRA MEDIUM




Technical features












EXTERNAL TRIM REALIZED IN STAINLESS STEEL AISI 316L

NO VISIBLE SCREWS ONCE THE PRODUCT IS INSTALLED

Technical data

IK Rating 10 Material High corrosion resistance die-cast copper-free aluminum body Trim Stainless steel AISI 316 Coating Polyester powder coating with phosphocromating pre-finish Screws Stainless steel Gasket Silicone rubber Glass Tempered Power cable 1 mt. power cable included	IP Rating	IP67
die-cast copper-free aluminum body Trim Stainless steel AISI 316 Coating Polyester powder coating with phosphocromating pre-finish Screws Stainless steel Gasket Silicone rubber Glass Tempered	IK Rating	10
Coating Polyester powder coating with phosphocromating pre-finish Screws Stainless steel Gasket Silicone rubber Glass Tempered	Material	die-cast copper-free
with phosphocromating pre-finish Screws Stainless steel Gasket Silicone rubber Glass Tempered	Trim	Stainless steel AISI 316
Gasket Silicone rubber Glass Tempered	Coating	with phosphocromating
Glass Tempered	Screws	Stainless steel
	Gasket	Silicone rubber
Power cable 1 mt. power cable included	Glass	Tempered
	Power cable	1 mt. power cable included



REDUCED WIDTH AT 17,5 MM FOR BETTER AESTHETIC IMPACT







LIGHT BEAM OPTIONS



EXTRA NARROW 4°

VERY

NARROW 10°











NARROW MEDIUM 28° SPOT 18°

MEDIUM WIDE 35°

WIDE FLOOD 55°

ASYMMETRIC WALL-WASHER



207012

TERRA MEDIUM HP

Diameter 205mm ground-recessed luminaire for outdoor installation, phosphochromatised and polyester powder coated die-cast copper-free aluminium body and stainless steel AISI 316L frame, tempered safety glass, moulded silicone gasket. Light source tilt system +/- 15deg from outside. Built-in LED driver, with 3 x CREE "XHP35" LED. IP67 rating.

light source	light beam options		lumen output (lm)	lumin. efficacy (lm/w)
2700°K warm-white				
high-power led		4°	1.809	90.45
high-power led	V	10°	1.733	86.65
high-power led	V	28°	1.679	83.95
3000°K warm-white				
high-power led		4°	1.863	93.15
high-power led		10°	1.787	89.35
high-power led	V	28°	1.733	86.65
4000°K neutral-white				
high-power led		4°	1.898	94.90
high-power led		10°	1.825	91.25
high-power led	V	28°	1.771	88.55

Finish color options:



Stainless Steel

ACCESSORIES



Technical features







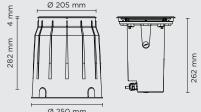






Available on request





Technical data

Wattage	20 WATT		
IP Rating	IP67		
IK Rating	IK10		
Material	high corrosion resistance die-cast copper-free aluminum		
Trim	Stainless steel AISI 316L		
Coating	polyester powder coating with phosphocromating pre-finish		
Light Source	Nr. 3 CREE XHP35 LED		
Screws	Stainless steel		
Transformer	Electrical power supply 220/240V 50/60Hz built in		
Gasket	Silicone rubber		
Glass	Tempered		
Cable gland	M20		
Power cable	1 mt. neoprene power cable included		
Gross weight	5,00 Kg		

