# SINGLE/DOUBLE ZEUS POLE 36 48

ASSEMBLY AND OPERATING INSTRUCTIONS:

-Class II double insulated luminaire (not earthed)



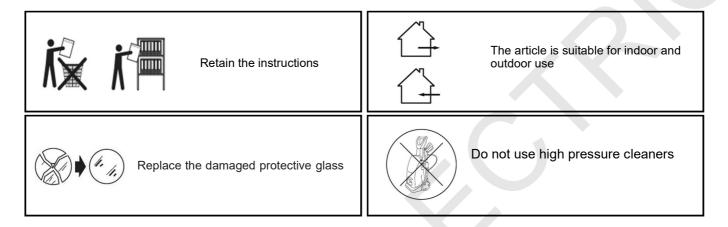
-COD. 806001 -COD. 806002 -COD. 806003

-COD. 806004



Directive 2002/96/CE (Waste Electrical and Electronic Equipment– WEEE Information for users:

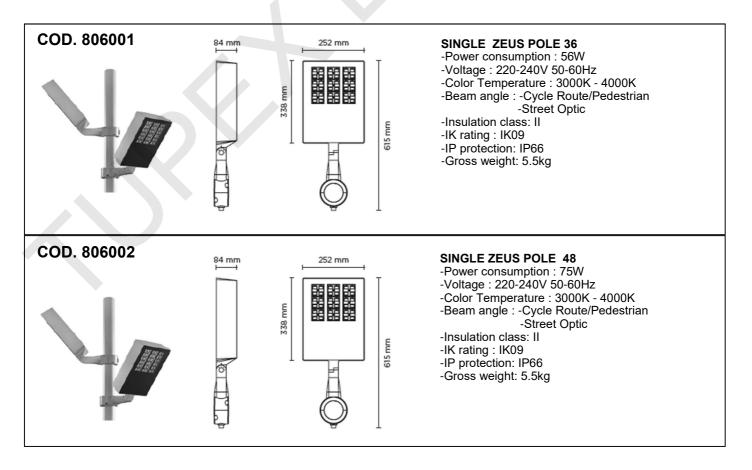
The crossed out wheeled bin label that can be found on your product indicates that this product should not be disposed of via the normal household waste stream. To prevent possible harm to the environment or human health please separate this product from other waste streams to ensure that it can be recycled in an environmentally sound manner. For more details on available collection facilities please contact your local government office or the retailer where you purchased this product.

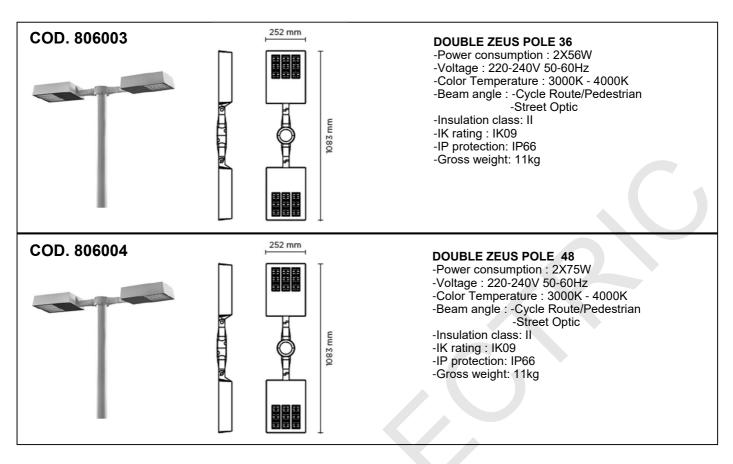


-LED modules contained in this luminarie must be replaced by the manufacturer. For informations contact your supplier. -If the external cable is damaged can be replaced only by the manufacturer or equivalent qualified personnel. -Is forbidden to make any modification without authorization of the manufacturer. The safety of the fitting is guaranteed by respecting the electrical European norms.

-Installation must be carried out by a qualified personnel.

-Disconnect main power before maintenance operations.





#### Recommendations

-Verify that the equipment used to connect our devices to enjoy all the guarantees required under European law;

-Use the cables, connectors and quality materials for electrical wiring;

-Products with IP66 degree make the wiring / connections with accessories provide the same degree IP of the selected product (available in the catalog);

-In the case of installations outside is not recommended to install the power supplies in the formwork and / or in the junction box without adequate protection

A scheduled maintenance programme must be carried out on the installation and the fittings regardless of their IP rating or application - these

-Clean the fittings from dirt that may be deposited on the protection grills and in the heads of the screws by following the installa-tion instructions attached to each fitting. -Check that the screws are not loose on the various components of the luminaire (glass frame, cable entry , ...). -Check each cable gland, and cable for damage and that the cable gland has not come loose. -For each Isolation Class 1 fitting check that the earth cable has not come loose. The clip must not show signs of oxidation, damage or become loose.

-Por each isolation Class 1 niting check that the earth cable has hot come loose. The clip damage or become loose. -Check that all the seals are in good condition and that they are not dry, damaged or split. -Check the glass or plastic screen for damage and replace if required. -Check for water inside the luminaire's housing and its recessing box.

-The internal components such as the ballasts, transformers, washers and screws must not show clear signs of oxidation or rust. Clear trac-es of rust and oxidation will indicate the presence of water inside the luminaire. -In case of damage the components must be replaced by original components and spare parts before using the fitting. We also recommend to check the fitting each time the lamp is replaced or at least once a year or within the prescribed maintenance schedule period depending on the type of installation.

### Note on corrosion protection

For installation and maintenance be especially careful not to damage the coating powder . Damage combined action of water could cause corrosion.

-In the case of damage to the external flexible cable, it must be replaced by the manufacturer, or its assistance service, or equivalent qualified personnel in order to avoid dangers

-In the case of glass breakage, contact the device manufacturer to replace it. Replace the screen with an original replacement

### Installation:


- Open the pole clamp unscrewing 4 hexagonal head screws using the tool included in the package (pic. 1)

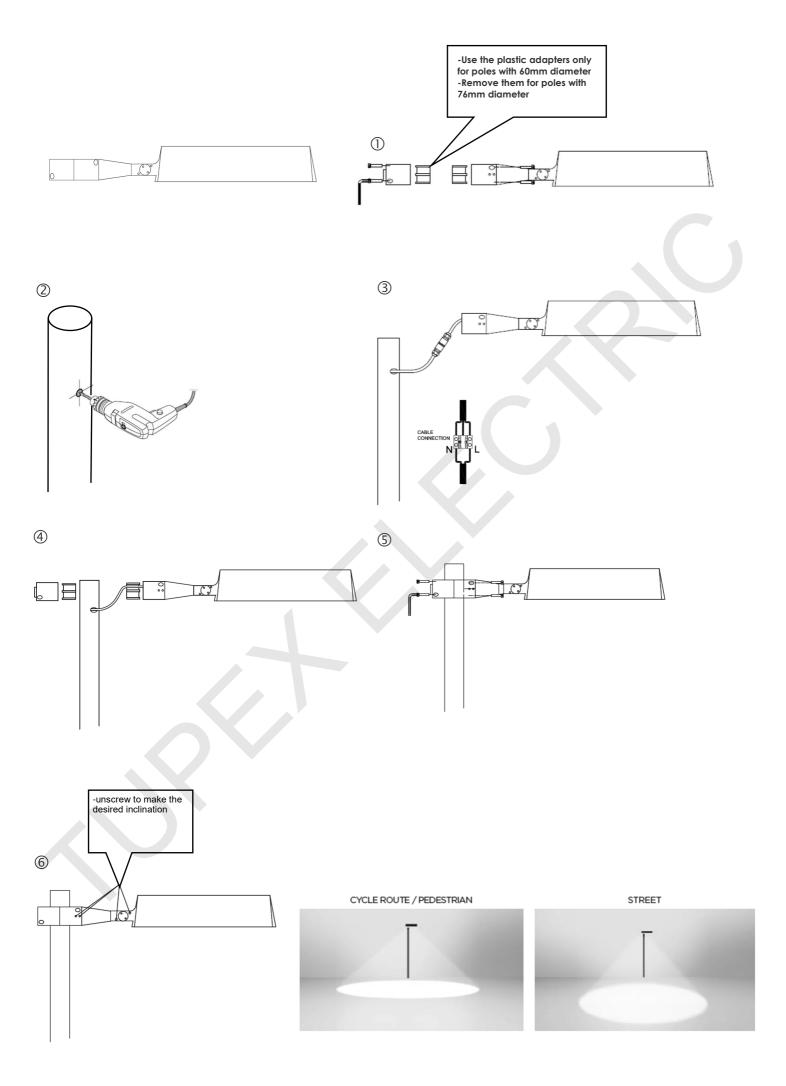
- Prepare a hole in the pole in the desired position (pic. 2)
- Make the electrical connection (pic. 3)

- Place the luminaire on the pole (pic. 4) (for poles with 60mm diameter use the plastic adapters, for poles with 76mm diameter remove them)

- Tighten the 4 screws using the proper tool (pic. 5)

- Adjust the desired angle of the luminaire uscrewing and the grub screws using the tool included in the package. Then tighten the grub screws (pic. 6)







## RAEE - WEEE

GB Directive 2002/96/CE (Waste Electrical and Electronic Equipment - WEEE): information forusers The crossed out wheeled bin label that can be found on your product indicates that this product should not be disposed of via the normal household waste stream. To prevent possible harm to the environment of human health please separate this product from other waste streams to ensure that lican be recycled in an environmentally sound manner. For more details on available collection facilities please contact your local government office or the retailer where you purchased this product.

DIRETTIVA 2002/96/CE (Rifuiti di Apparecchiature Elettriche ed Elettroinche - RAEE): informazioni agliutenti L'etichetta conii cassonetto barrato presente sul prodotto indica che il prodotto non deve essere smaltito tramite la procedura normale di smaltimento dei rifiuti domestici. Perevitare eventuali danniall'ambiente alla salute umana separare questo prodotto dal trii finitui domestici in modo che possa venire rici - clato in base alle procedure di rispetto ambienta ella spica di smaltimento dei rifiuti domestici. Perevitare eventuali suicentri diraccolta disponibili, contattare l'ufficio governativo locale o il rivodo che prodotto. 1

D Richtlinie 2002/96/EU (Elektro- und Elektronik- Altgeräte - WEEE): Richalmine 2002/90/ED (Elektro-und Elektronik- Algerale - WEEE): Benutzerinformationen Der Aufkleber mit durchgekreuzter Mülltonne an diesem Produktweist darauf hin, dass dieses Produkt nicht im normalen Hausmüll entsorgt werden darf. Zur Vermeidungeinermögli-chen Beeinträchtigung der Umweltoder der menschlichen Gesundheit darf dieses Produkt nicht inden Hausmüll gegeben werden, um zugewährleisten, dass es in einer rumweltver-träglichen Weiserecycelt wird. Wenden Sie sich für Informationen zu Entsorgungseinrichtungen an die zuständige Behörde oder das Geschäft, in dem Sie dieses Produkt revorben haben.

F Directive 2002/96/CE (Déchets d'èquipements èlectriques et èlectroniques - DEEE): informations aux utilisateurs Information a day duraged to a second s d'éventuels dommages au niveau de l'environnement ou de la vie humaine, veuillez séparer ce produit des autres déchets de maniére à garantirqu'il soit recyclé de manières ûre au niveau environnemental. Pour plus de détails sur les sites de collecte existants, veuillez contacter l'administration locale ou le détaillant auprés duquel vous avez acheté ce produit.

#### Е Directiva 2002/96/CE (Residuos de aparatos eléctricos y electrónicos - RAEE):

Información para el usuario La etiqueta de un contenedor tachado que hallará en su producto indica que este producto no se puede tirar con la basura doméstica normal. Para impedir posibles daños medioambientales o para la salud, separe este producto de otros canales de desecho para garantizar que se recicle de una forma segura para el medio ambiente Para más información sobre las instalaciones de recolección disponibles, diríjase a las autoridades locales o al punto de venta donde adquirió este producto

SE Directive 2002/96/CE (Waste Electrical and Electronic Equipment - WEEE) information for users

Symbolen med en överkorsad soptunna innebär att denna produkt inte får kastas i vanligt hushållsavfall. För att skydda miljön och hälsan bör denna pro- duktinte kastas tillsammans med vanligt hushållsavfall utanlämnas för återvinning på tillbörligtsätt. örmer information om uppsamlingsplatser, kontakta en lokal myndighet elleder den å terförsåljare som du köpte produkten från.

NL Richtlijn 2002/96/EG (Afgedankte Elektrische en Elektronische Apparaten - AEEA):

informatie voor de gebruikers Op uw product is een label van een rolcontainer met een kruis erdoor aangebracht. Dit wil zeggen dat dit product niet bij het normale huishoudelijk afval mag worden gedaan. Om eventuele schade aan het milieu of de gezondheid van de mens te voorkomen moet dit product gescheiden van al het ander afval worden ingezameld, zodat het op een verantwoorde wijze kan worden verwerkt. Voor meerinformatie overuw lokale afvalinzameling wendt uzich tot uw gemeente of de leverancier bij wie u dit product hebt gekocht.



This information only applies to customers in the European Union, according to Directive 2002/96/EC OF THE EUROPEAN PARLIAMENT AND OF THE COUNCIL OF 27 January 2003 on waste electrical and electronic equipment (WEEE) and legislation trasposing and imple - menting it into the various national legal systems.